

SPRY Strategies

Nationwide WOLF 10.16.20

Survey Results • 10.20.2020 - 10.23.2020


Performed by SPRY Strategies

The Nationwide General Election Survey was conducted by IVR and Online Mobile Interviews from October 20 - October 23 among a random sample of 3500 likely voters. The survey has a margin of error of +/- 3.1 percentage points. Results are weighted. Some percentages in crosstab reports for this poll may not add to 100% due to rounding.

Q1: Voter Screen

Are you 18 years of age or over and registered to vote?

Sample Size: 3499.6450300001

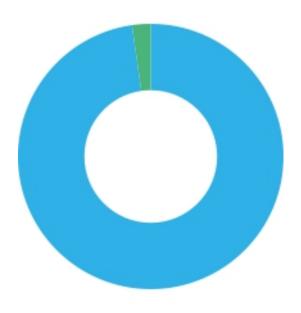


Yes

Value	Frequency	Percent
Yes	3,500	100%
Total	3,500	100%

Q2: Voter Likelihood

How likely are you to vote in the November 3rd General Election? Would you say you are extremely likely, somewhat likely, or not very likely?

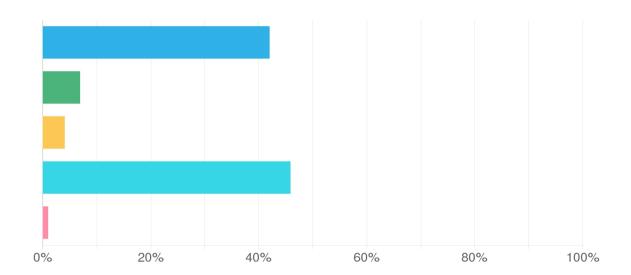


	Extremely likely		Somewhat likely
--	------------------	--	-----------------

Value	Frequency	Percent
Extremely likely	3,421	97.75%
Somewhat likely	79	2.25%
Total	3,500	100%

Q3: Trump Approval

How would you rate the job Donald Trump is doing as President? Do you strongly approve, somewhat approve, somewhat disapprove or strongly disapprove of the job he is doing? Sample Size: 3499.6450300001



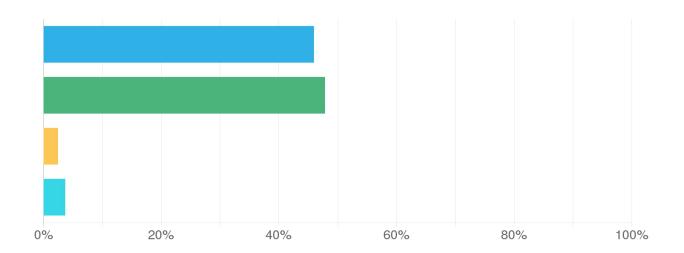


Value	Frequency	Percent
Strongly Approve	1,470	42%
Somewhat Approve	242	6.91%
Somewhat Disapprove	144	4.12%
Strongly Disapprove	1,607	45.92%
Unsure or no opinion	37	1.05%
Total	3,500	100%

Q4: Presidential Ballot Test

If the November 3rd General Election for the President of the United States was held today and the candidates were Republican Donald Trump, Democrat Joe Biden or another candidate - for which candidate would you vote?

Sample Size: 3499.6450300001

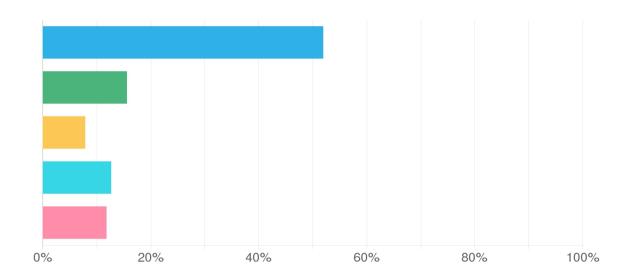


Value	Frequency	Percent
Donald Trump	1,610	46.01%
Joe Biden	1,675	47.87%
Other	86	2.45%
Undecided	129	3.67%
Total	3,500	100%

■ Donald Trump ■ Joe Biden ■ Other ■ Undecided

Q5: Equality Act

The Equality Act is a bill in Congress that if passed, would amend the Civil Rights Act to prohibit discrimination on the basis of sexual orientation and gender identity in employment, housing, public accommodations, public education, federal funding, credit and the jury system. Do you approve or disapprove of the passage of the Equality Act?

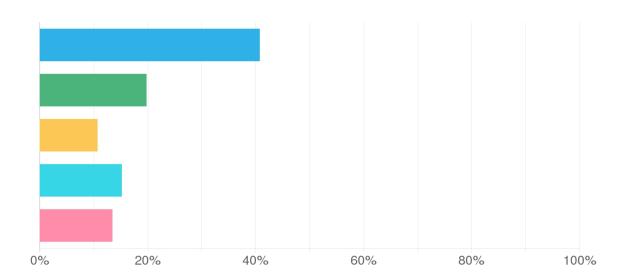


Strongly Approve	Somewhat Approve	Somewhat Disapprove	Strongly Disapprove	
Unsure or no opinion				

Value	Frequency	Percent
Strongly Approve	1,819	51.97%
Somewhat Approve	545	15.58%
Somewhat Disapprove	276	7.9%
Strongly Disapprove	445	12.73%
Unsure or no opinion	414	11.82%
Total	3,500	100%

Q6: Fairness for All Act

Another bill similar to the Equality Act, called Fairness for All Act, pairs non-discrimination protections for LGB and transgender Americans with protections for people of faith. The act would prohibit discrimination against the LGBTQ community in most areas of public life, while also creating conscience safeguards for individuals and religious organizations. Do you approve or disapprove of the passage of the Fairness for All Act?

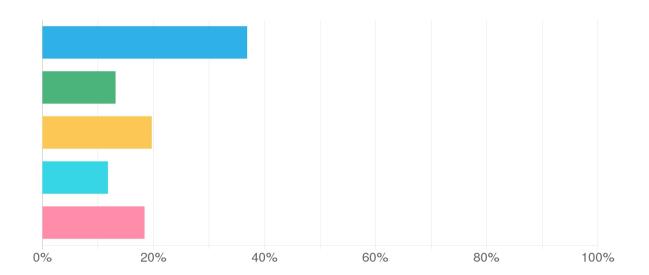


Strongly Approve	Somewhat Approve	Somewhat Disapprove	Strongly Disapprove
	Unsure	or no opinion	

Value	Frequency	Percent
Strongly Approve	1,426	40.74%
Somewhat Approve	692	19.79%
Somewhat Disapprove	376	10.75%
Strongly Disapprove	532	15.21%
Unsure or no opinion	473	13.52%
Total	3,500	100%

Q7: Same Sex Marriage

What do you think of the effects of the legalization of same-sex marriage on US society? Do you think it's been mostly positive, somewhat positive, not had much effect, somewhat negative, or mostly negative? Sample Size: 3499.6450300001

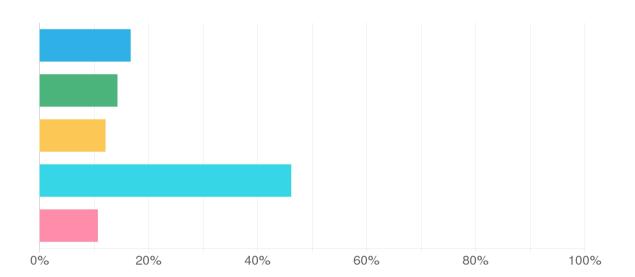


Mostly positive Somewhat positive Not had much effect Somewhat negative Mostly negative			
Value	Frequency	Percent	
Mostly positive	1,290	36.85%	
Somewhat positive	463	13.23%	
Not had much effect	691	19.73%	
Somewhat negative	412	11.78%	
Mostly negative	644	18.42%	
Total	3,500	100%	

Q8: Female Changing Rooms

Someone who was born male but identifies as a woman should be allowed to use female changing rooms where women and girls are changing and/or showering.

Sample Size: 3499.6450300001

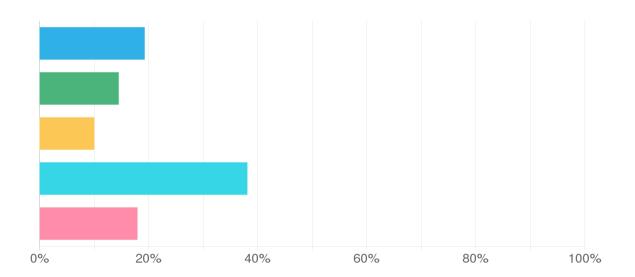


Value	Frequency	Percent
Strongly agree	586	16.75%
Somewhat agree	500	14.28%
Somewhat disagree	424	12.11%
Strongly disagree	1,617	46.19%
Unsure or No Opinion	373	10.67%
Total	3,500	100%

Q9: Women's Prison

Someone who was born male but identifies as a woman commits a crime and is sentenced to prison should serve their sentence in a women's prison.

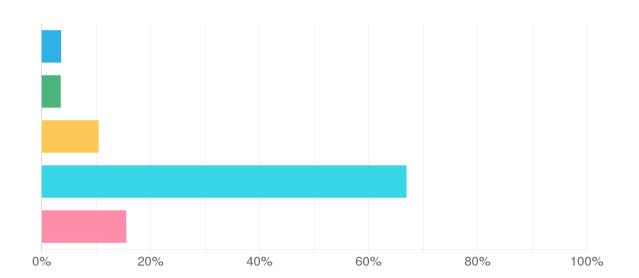
Sample Size: 3499.6450300001



	3, 3,	
Value	Frequency	Percent
Strongly agree	674	19.27%
Somewhat agree	509	14.54%
Somewhat disagree	352	10.06%
Strongly disagree	1,334	38.13%
Unsure or No Opinion	630	18%
Total	3,500	100%

Q10: Women's Prison Abusers

Do you think men who are sex offenders or domestic abusers should be allowed to serve their sentences in women's prisons?

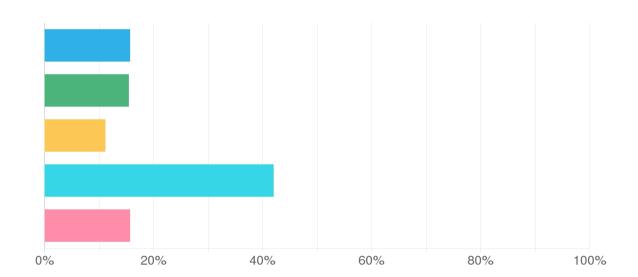


Strongly agree Somewhat agree Somewhat disagree Strongly disagree Unsure or No Opinion				
Value	Frequency	Percent		
Strongly agree	126	3.59%		
Somewhat agree	123	3.5%		
Somewhat disagree	365	10.44%		
Strongly disagree	2,342	66.93%		
Unsure or No Opinion	544	15.53%		
Total	3,500	100%		

Q11: Homeless Shelters

Someone who was born male but identifies as a woman should be admitted to women-only homeless or domestic violence shelters.

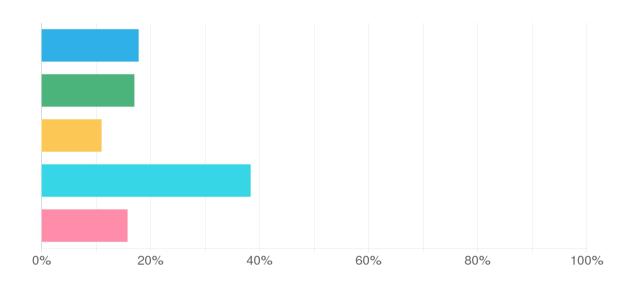
Sample Size: 3499.6450300001



		·
Value	Frequency	Percent
Strongly agree	548	15.67%
Somewhat agree	541	15.47%
Somewhat disagree	391	11.17%
Strongly disagree	1,471	42.02%
Unsure or No Opinion	548	15.67%
Total	3,500	100%

Q12: Female Healthcare Provider

Currently, women can request a female healthcare provider when undergoing intimate medical examinations or procedures. A doctor or nurse who was born male but identifies female should be allowed to perform these exams or procedures if a female patient has requested a female practitioner? Sample Size: 3499.6450300001

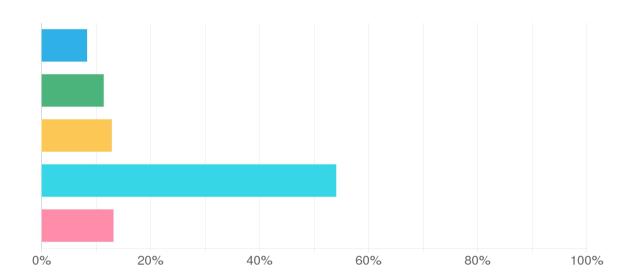


		•
Value	Frequency	Percent
Strongly agree	624	17.82%
Somewhat agree	595	17%
Somewhat disagree	386	11.04%
Strongly disagree	1,343	38.36%
Unsure or No Opinion	552	15.78%
Total	3,500	100%

Q13: Women's Athletics

Should boys and men who say they identify as transgender be allowed to compete in girls' and women's athletics?

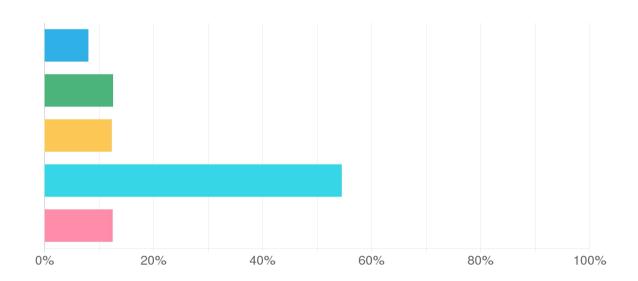
Sample Size: 3499.6450300001



		•
Value	Frequency	Percent
Strongly agree	293	8.38%
Somewhat agree	400	11.43%
Somewhat disagree	450	12.86%
Strongly disagree	1,893	54.1%
Unsure or No Opinion	463	13.24%
Total	3,500	100%

Q14: Sex Change Surgeries

Should children who say they identify as transgender be allowed to undergo physical sex change surgeries or take potentially sterilizing hormones while they are under the age of 18? Sample Size: 3499.6450300001

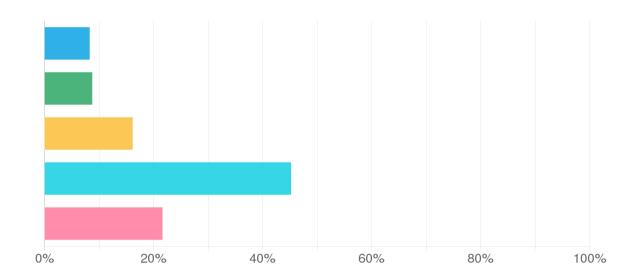


Value	Frequency	Percent
Strongly agree	281	8.04%
Somewhat agree	439	12.54%
Somewhat disagree	433	12.37%
Strongly disagree	1,910	54.57%
Unsure or No Opinion	437	12.48%
Total	3,500	100%

Q15: Sex Change Custody

Do you think that parents should lose custody on grounds of medical abuse or neglect, for refusing to allow trans-identified minor children to undergo physical sex change surgeries or take potentially sterilizing hormones?

Sample Size: 3499.6450300001

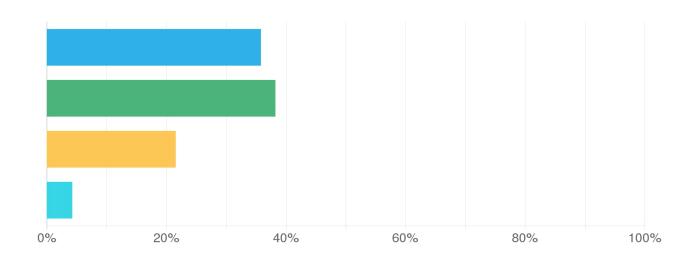


		-
Value	Frequency	Percent
Strongly agree	289	8.26%
Somewhat agree	306	8.75%
Somewhat disagree	565	16.15%
Strongly disagree	1,583	45.22%
Unsure or No Opinion	756	21.61%
Total	3,500	100%

Q16: Registered Party

Are you a registered Republican, Democrat or Independent?

Sample Size: 3499.6450300001

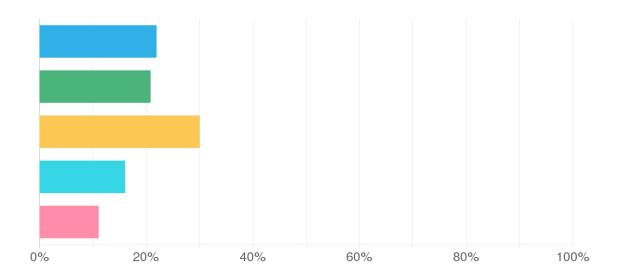


Value	Frequency	Percent
Republican	1,255	35.86%
Democrat	1,339	38.26%
Independent	756	21.61%
Other party	149	4.27%
Total	3,500	100%

Republican Democrat Independent Other party

Q17: Ideology

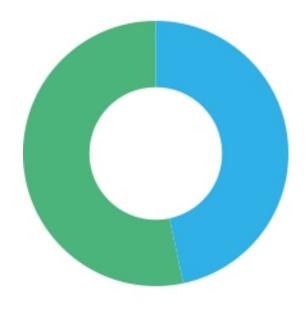
What is your political ideology? Sample Size: 3499.6450300001



Very conservative Somewhat conservative	Moderate Somewhat liberal	Very liberal
Value	Frequency	Percent
Very conservative	769	21.97%
Somewhat conservative	729	20.84%
Moderate	1,051	30.03%
Somewhat liberal	561	16.03%
Very liberal	390	11.13%
Total	3,500	100%

Q18: Gender

What is your gender?

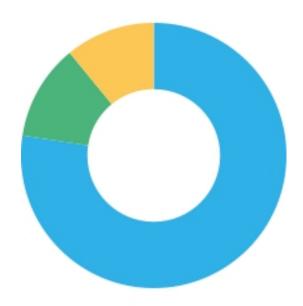


Male Female

Value	Frequency	Percent
Male	1,634	46.68%
Female	1,866	53.32%
Total	3,500	100%

Q19: Race

What is your ethnicity? Are you.... Sample Size: 3499.6450300001

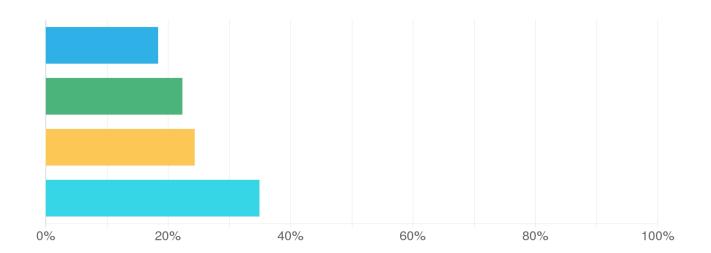


	Caucasian		African-American		Hispanic or other ethnicity
_	oudouoidi.	_	/ III loan / III loan	_	Thopaine of other others

Value	Frequency	Percent
Caucasian	2,709	77.41%
African-American	409	11.68%
Hispanic or other ethnicity	382	10.91%
Total	3,500	100%

Q20: Age

What is your age? Are you... Sample Size: 3499.6450300001

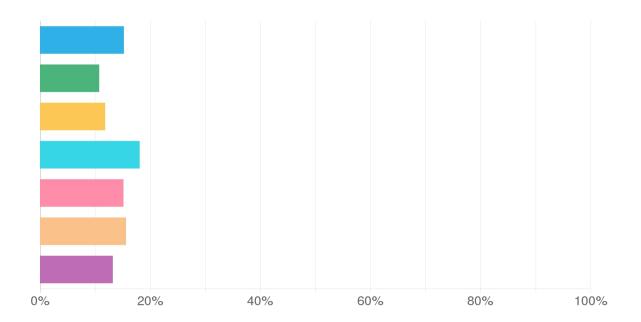


Value	Frequency	Percent
18-34	644	18.4%
35-54	781	22.31%
55-64	853	24.37%
65 or over	1,222	34.91%
Total	3,500	100%

■ 18-34 ■ 35-54 ■ 55-64 ■ 65 or over

Q21: Household Income

What is your annual household income?

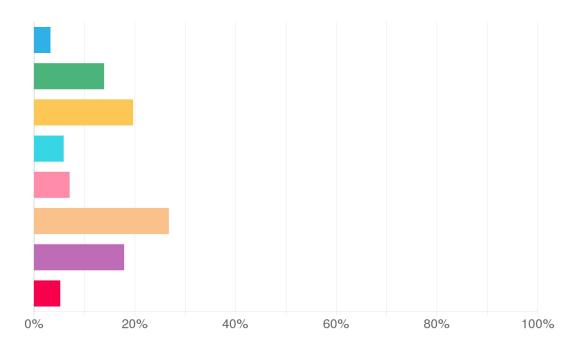


Less than \$25,00	\$25,000 - \$34,999	\$35,000 - \$49,999	\$50,000 - \$74,999	\$75,000 - \$99,999			
\$100,000 - \$149,999 \$150,000+							

Value	Frequency	Percent
Less than \$25,00	533	15.23%
\$25,000 - \$34,999	377	10.76%
\$35,000 - \$49,999	414	11.83%
\$50,000 - \$74,999	634	18.11%
\$75,000 - \$99,999	531	15.18%
\$100,000 - \$149,999	548	15.65%
\$150,000+	464	13.25%
Total	3,500	100%

Q22: Education

What is your highest level of education?



Less than High Schoo	l 📕 High School Gr	aduate or G	Some College	Technical or Vocational D
Associate Degree	Bachelor's Degree	Master's o	r Professional	Doctoral Degree (PhD or M

Value	Frequency	Percent
Less than High School	115	3.28%
High School Graduate or GED	488	13.93%
Some College	690	19.73%
Technical or Vocational Degree	207	5.92%
Associate Degree	250	7.14%
Bachelor's Degree	938	26.81%
Master's or Professional Degree	628	17.95%
Doctoral Degree (PhD or MD)	184	5.25%
Total	3,500	100%